

## COURSE SELECTION PROCESS

2023-2024 School Year

### <u>January 20th - January 31st</u>: SchoolLinks will be open for students to

complete course selections.

#### <u>February</u>

During the month of February, we will meet with students individually to ensure they're courses have been entered correctly.

After Spring Break, you will have one final chance to look at your students choices & inquire about changes.

REMEMBER: Course Selection is designed so that we can place your students in the classes that they want, but we must consider the BEST placement for them. What they choose may not be the final class that they are assigned, but we will do our best to honor their wishes and factor in any thing that will impact their learning. (SPED, 504, etc.)



## **COURSE SELECTION OVERVIEW**

Every 6th Grader moving to 7th grade will have the following courses:







Reading & Language Arts

Math


Social Studies

Science


PE or Athletics

1 Elective or STAAR Intervention Course





# **ELECTIVE OPTIONS**



In 7th grade, the options for electives increase!
In addition to Art, Band, Choir, Orchestra, & Theatre, you will have the new options below.

### **LEADWORTHY**


This course is to help you learn how to become a leader in your school and teach you to interact with others in a positive way.

## **CAREER INVESTIGATIONS**

This interactive course is designed to help you learn about different career paths and options.

# TOUCH SYSTEMS/ WEB COMMUNUNICATIONS

This course is designed to help you learn how to navigate technology. (typing, online programs, etc.)



# THINGS TO THINK ABOUT

### KAP or NO KAP?

KAP is a more challenging course, fast-paced, and more homework.

### PE or ATHLETICS?


PE is something that EVERYONE can take. Athletics is aimed at students wanting to get stronger while playing sports. You can sign up, but remember all sports, except football will have tryouts.

### **ELECTIVES**:

Be sure to sign up for something that interests YOU. Don't be afraid to try something new! When you select your alternates, be sure to select courses that you would be okay taking, if your first choice didn't work.

### **COMPLETE YOUR PLANNING SHEET**

Your student should have received a course selection worksheet during their school presentation, they will need to complete this sheet & use it to complete their online



### WHERE TO ACCESS SCHOOLINKS

In order for students to select their courses, they will first need to log into SchoolLinks & complete the steps to Onboard. They appear like surveys for students.



# STEPS YOU & YOUR STUDENT WILL NEED TO TAKE!

## **SUBMIT COURSE SELECTIONS BY:**

Once students have logged completed onboarding, they are able to complete and SUBMIT their course selection. We must receive the online submission & their planning sheet.

